

part no 35.308.A002-0

Pitch dependent linear Lens array - Wide

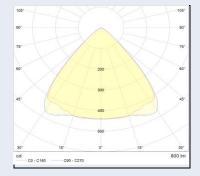
- The 35.308 (1/2 ft) optics are designed for use with 35.316.A001 (louvre 1 ft).
- Optics and louvre are only available separately.

Technical details

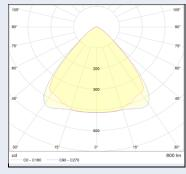
- Centring and fixing of the circuit board by means of optics with snap-on pins.
- The distance to the circuit board is ensured by the spacers on the optics

Specification	
Height	11,6 mm
Width	17 mm
Length	138,4 mm
Weight	5 g
Packaging	TBC
Pitch distance	17,5 mm
For LED dimensions	2835
Material	PC
Colour	clear
Operating temperatur	max. 110°

Light distribution: black louvre



Light distribution: white louvre

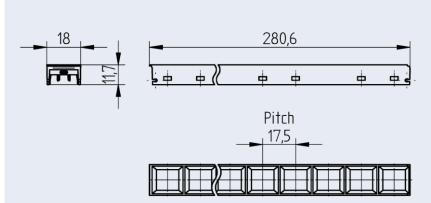


Photometric data		
Measured with LED Type	Samsung LM281B+Pro (4 pieces per lens)	
Beam angle (FWHM)* (louvre black)	84° / 84°	
Beam angle (FWHM)* (louvre white)	84° / 84°	
Optical efficiency*	78% (louvre black)	
Optical efficiency*	88% (louvre white)	
UGR @ 800 lm, 1 foot (crosswise)	≤ 22 (louvre black)	
UGR @ 800 lm, 1 foot (crosswise)	≤ 22 (louvre white)	

*Light distribution, beam angle and efficiency are dependent on the LED in use.

Rev. 1.2





part no 35.316.A001-1 black 35.316.A001-0 white

Louvre - 1 ft

- · For use with pitch dependent linear Lens array
- 35.308.A001-0 Narrow
- 35.308.A002-0 Wide
- Optics and louvre are only available separately

Technical details

- Centering and positioning pins for aligning the louvre
- Snap-in hooks for fixing louvre into the optics
- Seamless integration into the luminaire housing

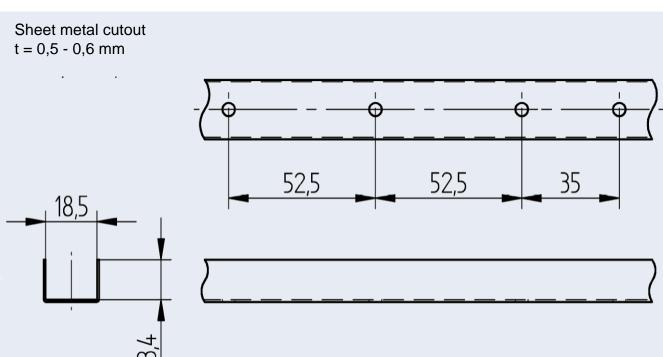
Height	11,7 mm
Width	18 mm
Length	280,6 mm
Weight	15,2 g
Packaging	TBC
Type of fixing	Snap-into the optics
Pitch distance	17,5 mm
Material	PC
Colour	black or white
Operating temperatur	max. 110°

Design examples



Rev. 1.2





08.2024